

tvlicensing.co.uk

## 2017 A look at the nation's viewing habits by TV Licensing

## **CONTENTS**

Introduction

Executive summary

1. The TV viewing landscape

2. The rise in live social

3. Viewing habits across generations

References

## INTRODUCTION

TV is an important part of millions of people's lives - delivering global news, sporting events that bring us together and memorable programmes that inspire, inform and educate us. With the rapid pace of technology, the way we consume TV has changed too.

Despite the rising popularity of catch up services, live viewing still remains central to the way we watch TV. In fact, ninety-one per cent of TV viewers watched live TV in a typical week in 2016, broadly the same as a decade ago.

The proportion of catch up viewing that takes place within seven days of broadcast continues to grow and the Licence Fee has evolved to cover watching or downloading BBC programmes on iPlayer so the vast majority of homes need to be covered by a TV Licence.

In 2017, there's been a surge in broadcasters sharing live content with a wider audience on social media, led by Twitter and Facebook Live features, broadcast live TV moments and must-see interviews. The live BBC Election debates launched the first partnership of its kind between Twitter and the BBC in

June, reaching an audience who may not have watched on a traditional TV set.

This year, for the first time, we look at the rise of "live social", as well as how our audiences choose to view and how this shifts as we age. Young people spend less time watching live, with 12 to 15 year olds citing YouTube and BBC iPlayer as their preferred TV services. Audiences over 65 however, are watching more live TV than ever, with average viewing time increasing steadily over the past four years.

One thing hasn't changed though - great BBC content remains one of the cornerstones of British leisure time.




**Pipa Doubtfire**Head of Revenue Management
TV Licensing

**EXECUTIVE SUMMARY** 

The way we watch television has evolved dramatically in recent years. This report looks at some of the key statistics from the past year.

- > 91% of us watched TV at least once a week last year
- > The average person spent 3 hours
  32 minutes a day watching broadcast
  TV last year
- > The average amount of TV viewed per person per day increases with age
- > BBC iPlayer is the most popular on demand/streaming service in the UK among adults, with 63% saying they use the service
- > Almost half of all teens in the UK use Netflix
- > 8 per cent of adults have watched live TV on a social media platform



## The TV viewing landscape

From apps to instant messaging, how we choose to fill our downtime has become more and more diverse. But watching TV still remains a favourite pastime.

## In a world of endless choice, live TV is still important.

91% of us watched TV at least once a week in 2016.



## Public service broadcasters continued to retain more than half of the total broadcast TV audience in 2016.

Viewers have more choice than ever before, but the main public service broadcast channels (BBC1, BBC2, ITV/STV/UTV, Channel 4 and Channel 5) continued to retain more than half of the total broadcast TV audience in 2016, maintaining their 51% share over the past four years.

Public Service broadcast channels

**Other channels** 

## Recorded On demand

Live

On demand has DOUBLED over the last 4 years.

## The majority of viewing time is live.

80% of everything we view is live – it's still the most popular way the UK watches TV. Recorded viewing represents 12% of viewing time, which is more than the time we spend watching on demand (8%). However, it's worth noting that this 8% figure represents a doubling of on-demand viewing over the last four years.

## The proportion only watching on demand is small.

Fewer than 2% of households only ever watch on demand services other than BBC iPlayer. Most people prefer to view TV programmes in a combination of ways and formats.

From on demand to subscription services, live streaming apps and catch up TV - the way people view television programmes and the time they choose to view them has changed.

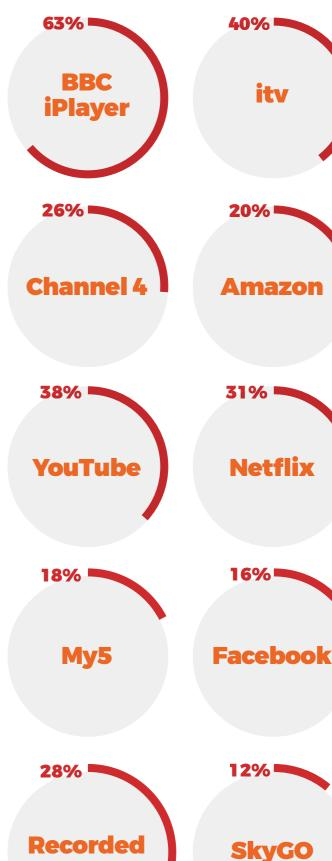
# On demand viewing licaliandscape drama subseries

## **Subscription services continue**

Services such as Netflix and Amazon Prime are becoming increasingly mainstream and growing at a rapid rate. But the UK still spends more time watching on demand services from broadcasters. Broadcaster on demand services (BBC iPlayer, ITV Hub, Sky on demand) accounted for 3% of all TV viewing in 2016, compared with 1% for subscription video on demand.

## BBC iPlayer is the most popular on demand/streaming service in the UK among adults.







BBC

Player

Research shows that BBC iPlayer is the most popular on demand and streaming service amongst UK adults, with 63% of respondents saying they use it.

## **BBC iPlayer** statistics

246 million monthly requests on average (2016/17)

BBC iPlayer reaches 6 million adults each week

45% of iPlayer programme requests coming from connected TV

45% of iPlayer users are 16 to 34



Advances in technology, internet speed, the availability of on demand and streaming services, combined with the take-up of portable devices means we're now living in a world where consumers can watch whatever they want, whenever and wherever they choose.

Almost nine in ten adults have internet access at home, however smartphones continue to be the most widely owned internet-enabled devices.

## **UK HOUSEHOLD PRODUCT OWNERSHIP**

**77% Smartphones** (up from 73% in Q2 2016)



**52% Tablet** computer (up from 49% in Q2 2016)

> **32% iPad**



**♥81% Computer or laptop** (down from 82% in Q2 2016)

**Almost** 

of individuals now have access to broadcast video-on-demand on their TV compared with iust 24% in 2011.

74%

of individuals now own a digital TV recorder compared with 48% in 2011, and 19% of households time-shift their TV set viewing.

## 'Live social' is on the rise

Eight per cent of UK adults online have already explored one of the growing TV trends of 2017 - watching live TV on social media platforms such as Facebook or Twitter. In fact, just under one in five (19%) young people aged 18 to 24 have already watched "live social" and 27 per cent of all adults think it's likely they'll watch this way in the future.

## Traditional TV sets to remain king

Watching TV on a traditional set is due to remain one of the key ways of watching live broadcast content. More than half (53 per cent) of us say we expect to be watching live TV via a standard set in ten years' time, while 73 per cent say they'll watch live on a Smart TV.

## **Screen size matters**

Younger people are more open to watching TV on smartphones, with 62 per cent of young people aged 18-24 predicting they will be watching on the small screen by 2027, compared to 29 per cent of those aged 55 and over.

## We think you might also like watching this...

Sci-fi hits of the past year like Black Mirror and Electric Dreams have explored the future of personalisation, but there appears to be a powerful instinct from audiences to remain in control of their own decisions.

Around half of all adults surveyed say they'd be uncomfortable watching TV programmes curated for them on the basis of their personal data, such as Facebook interactions or purchase history (57 per cent), or watching TV shows which provide the opportunity to interact with the characters or content (50 per cent).

## Choose your own adventure

Some commentators predict the rise of a "choose your own" experience – such as selecting how your favourite TV series ends – as the next big thing for TV content, giving viewers the option to choose their own storyline or ending. The personalised storytelling trend has captured the imagination, with 35 per cent of those with three or more children in the household thinking it's likely they'll view in this way in ten years' time - as opposed to 22 per cent of singletons.

## It's becoming 'Very Real' in Northern Ireland

Those in Northern Ireland are more likely to envisage a near future watching TV integrated with Virtual Reality. Almost 40 per cent say they see themselves watching this way by 2027, more than any other part of the country. Elsewhere, over a third (35%) of all UK respondents expect to view in this way in ten years' time.

## It's a 'seven' from this viewer (but I'll keep that judgement to myself)

Direct audience feedback is well established in the form of mobile and web voting, or airing our views on social media. Some programmemakers are exploring a future whereby audiences can provide real-time engagement, such as immediately buying a product seen on screen, or providing real-time feedback to a production team about pivotal moments of an episode. Just over a fifth (21 per cent) of young people would be comfortable watching shows that allow them to provide this form of direct audience feedback, but older people - 61 per cent of those 55 and over - would be happier keeping their ratings to themselves.







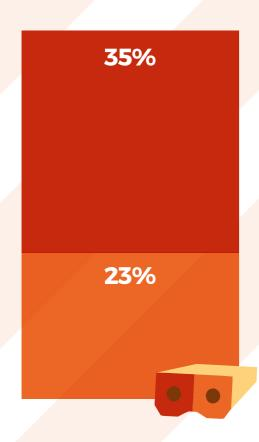
## Which current and dystopian TV trends are we likely to embrace, and how do they make us feel?



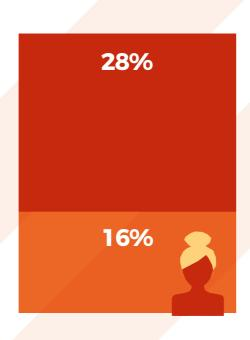
Proportion of UK adults who think it's likely we'll view live TV in this way by 2027



Proportion of UK adults who would feel "comfortable" viewing live TV in this way by 2027



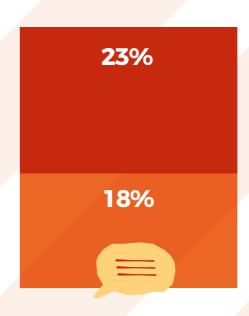
**Shows integrated** with Virtual Reality?



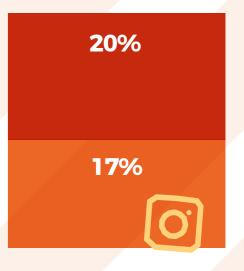
Shows which provide the opportunity to interact in real-time with the characters or content?




Shows via a social media platform, such as Facebook or Twitter?



Shows which offer a personalised experience, such as the option to choose your own storyline or ending?



Shows via shortform social media i.e. Snapchat or Instagram stories?



## The rise in live social

This chapter provides a snapshot of the new ways of accessing live TV via social media, exploring recent TV events and trends from other markets.

## We live in an increasingly

FEB 2014

Periscope launches

FEB 2016

Global roll out of Facebook Live to all users **MAR 2016** 

Prioritisation of live video content on Facebook walls

**JAN 2017** 

Twitter launches 'Explore' tab which includes live video streams **NOV 2016** 

Instagram Live launches AUG 2016

Instagram Stories launches

FEB 2017

Launch of YouTube TV live TV streaming service **MAY 2017** 

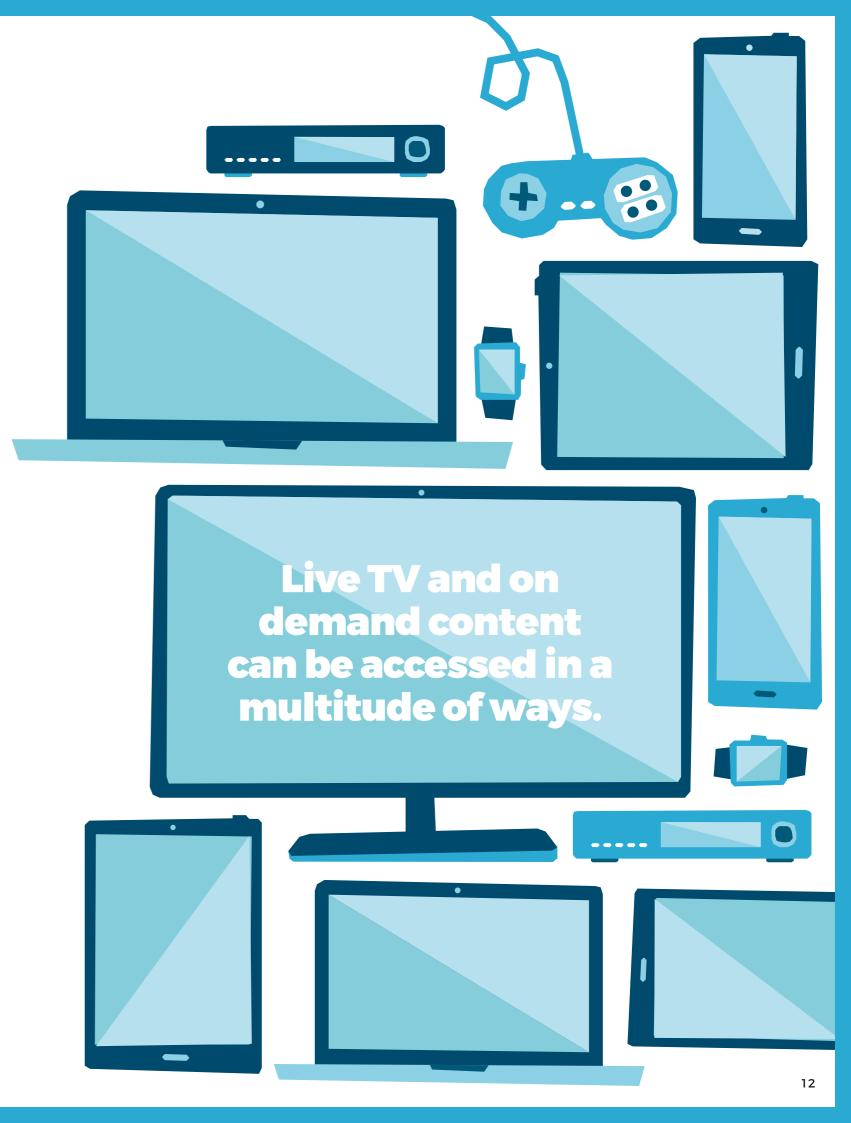
Snapchat makes stories searchable

Facebook announces TV tab

**AUG 2017** 

Amazon announce live programmes on Prime

fragmented viewing environment.



## Though it's not a new trend, live social is becoming more important as it increases in popularity in the UK.



The Wimbledon Channel

## **Clinton VS Trump Sept 2016**

Twitter continued to push into the world of live TV when it announced it would be live-streaming the US presidential debates on the platform.

## **BBC Election Debate June 2017**

The BBC's Election Debate and four other election specials were streamed live on Twitter in the first partnership of its kind between Twitter and the BBC.

## Wimbledon June 2017

Twitter partnered with the All England Tennis Club to stream its Wimbledon Channel live, which included both a live stream and real-time curated timeline of tweets.

## **PGA Champs Aug 2017**

BBC coverage of the PGA Championship was supported by livestreaming on Twitter and GiveMeSport's Facebook page.


## **Solar Eclipse Aug 2017**

Twitter teamed up with The Weather Channel to live-stream the eclipse. The live transmission tracked the solar eclipse across the US.

## The US market is at the forefront of the trend.

The live Twitter schedule is becoming more and more frequent. Live TV on Twitter is no longer for one-off events.





Watching election results live on twitter is the future!!!!! Well done @TwitterMoments

**Fashion For Lunch** 

## The BBC's Election Debate live on Twitter

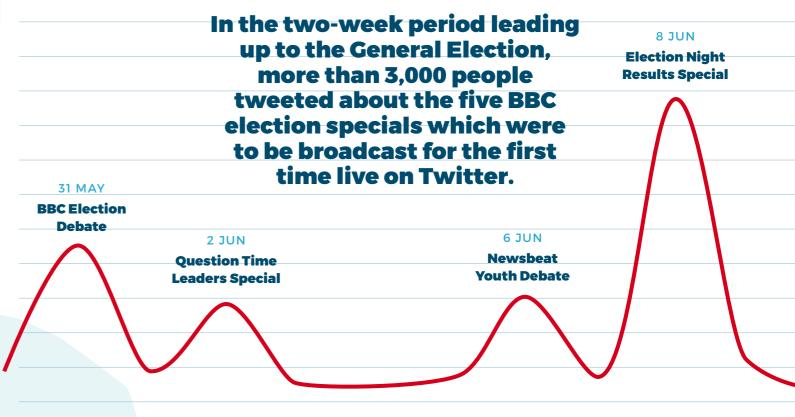


🔆 🎎 Follow





## 3,213 tweets 102 million reach 233 million impressions



## Other platforms are following suit.

## Amazon extend Prime offering to include live programmes.

In May 2017, it was announced that Amazon Prime Video would extend its offering to include live TV channels.

According to the BBC, members will be able to subscribe to live channels on an individual basis. This means that networks such as Discovery or Eurosport could be available without viewers having to sign up to a package deal. It is expected to cost an additional fee.



## Facebook have announced they're launching a new TV tab called 'watch'.

In August 2017, Facebook confirmed that they will be launching 'a new platform for shows on Facebook'. Dates are still to be confirmed. Articles suggest that it could feature shows from Condé Nast Entertainment, and ATTN.

## Snap TV may be on the horizon.

The Wall Street Journal says that Snapchat is working with a number of large television production companies (e.g. Universal) to create programmes for a new streaming service, Snap TV.

The offering is expected to be for short-form videos only.

## So what does this mean for licence fee payers?




## You need to be covered by a TV Licence to:

Watch or record live TV programmes on any channel

Download or watch any BBC programmes on iPlayer - live, catch up or on demand.

If you're watching programmes live online that you could watch at the same time on TV, you need to be covered by a licence.



## This could include:

BBC streaming BBC One election specials live on Twitter

CNN broadcasting presidential debates live online

A live ITV News feed on Facebook

But increasingly there are other examples of live TV online and on social media platforms, which aren't shown on traditional broadcast TV, but may still require a TV Licence. These programmes may be shown on an online TV service.

## What is an online TV service?

A service is an online TV service if it mainly aims to provide TV-like programmes to the public through the internet, and if it's UK based, it needs an Ofcom licence. This applies irrespective of the platform, including social media.

## So what does this mean for licence fee payers?

Broadly, a TV Licence is required to watch or record any programme within a service which has the characteristics of a TV channel. For example:

- The main purpose of the service is to provide TV-like programmes to the public. That is, it is edited or curated, not amateur or user-generated
- It is likely to need an Ofcom licence if UK-based
- It may be transmitted by internet streaming, cable, satellite or broadcast media, and may be free or paid for
- It is pushed out and made available to be viewed by its audience at the same time (rather than being available to be viewed at whatever time they choose)

This applies irrespective of the platform, including social media.

## A TV Licence is <u>not</u> normally required to receive:

- User-generated or amateur programmes online (for example, live transmissions by an individual using Periscope, Facebook Live, YouTube live streaming or similar services)
- Fixed footage which is not part of a TV programme service (for example, a RSPB webcam streaming live footage of nature online) or
- Audio-only programmes on a service that does not show moving images of a type that is normally on TV (for example, listening to the radio on a Smart TV)

## So what does this mean for licence fee payers?

94 per cent of people are already covered by a TV Licence, so can enjoy live and recorded TV and BBC programmes on iPlayer - on any device or platform.

If you're one of the few people (less than 2 per cent) who exclusively watch on demand programmes other than BBC iPlayer, check our guidance below for live viewing on web and social platforms.



## You need a licence

Watching Ed Sheeran perform at Glastonbury on BBC Two

Watching old Wimbledon highlights on BBC iPlayer

ITV showing a press conference from Number 10 live on ITV News

Watching Sky News on YouTube Live

Watching a scheduled programme on the Discovery channel, via Amazon Channels

## You need a licence

Watching an interview with Ed Sheeran at Glastonbury, live on the BBC Two Facebook page (via Facebook Live), at the same time as it's being shown live on the Red Button

(The BBC provides TV-like programmes and TV programme services.)

## **Watching Wimbledon live on the Wimbledon Channel on Twitter**

(The Wimbledon Channel provides a service the main aim of which is to provide TV-like programmes.)

## Bloomberg showing a press conference from Number 10 live on Twitter

(Bloomberg provides a service the main aim of which is to provide TV-like programmes.)

## **Watching Asianet Live TV News on YouTube Live**

(Asianet provides a service the main aim of which is to provide TV-like programmes. You need a licence to watch the service live on YouTube.)

## Watching Al Jazeera on the TV Player app, using an Amazon Fire Stick

(Al Jazeera provides TV-like programmes and TV programme services. You need a licence, even to watch on an app.)

## **Not licensable**

Ed Sheeran streams a live behind-the-scenes video from the dressing room to his personal Facebook page (via Facebook Live)

(User-generated, not registered with Ofcom.)

## Watching a live Wimbledon interview with a player, broadcast on the Slazenger website

(The service provided by Slazenger, i.e. the website, is not a service the main purpose of which is to provide TV-like programmes.)

## Buzzfeed showing its own footage of a press conference at Number 10 on Facebook Live


(Buzzfeed is not a television programme service because its service mainly comprises text articles and photos as opposed to TV-like programmes.)

## Watching a gamer play League Of Legends ESports Live on YouTube Live or Twitch

(ESports Live is not a television programme service.)

## **Watching Boardwalk Empire on Amazon Prime**

(Not live, on demand.)



## How do viewing habits compare across the generations?

For this section we have categorised our generations into three age brackets:

Teens: Age 12 -15 yrs

Younger adults: 16 - 24 yrs

Later life adults: Aged 65+

63%

Young people spend less time watching live TV than the average adult.

16-24s spend 30% of their downtime watching TV or video, compared to the 40% of time spent on these activities by the average UK adult. Only 14% of their recreational time is spent watching live or recorded TV, and over a fifth of their viewing time is spent watching online video (e.g. via YouTube, Facebook). Whilst they spend less time watching live TV, we know that the majority (80%) of young people still

## Younger adults

**Young** 

adults

16-24 YRS

12-15 YRS

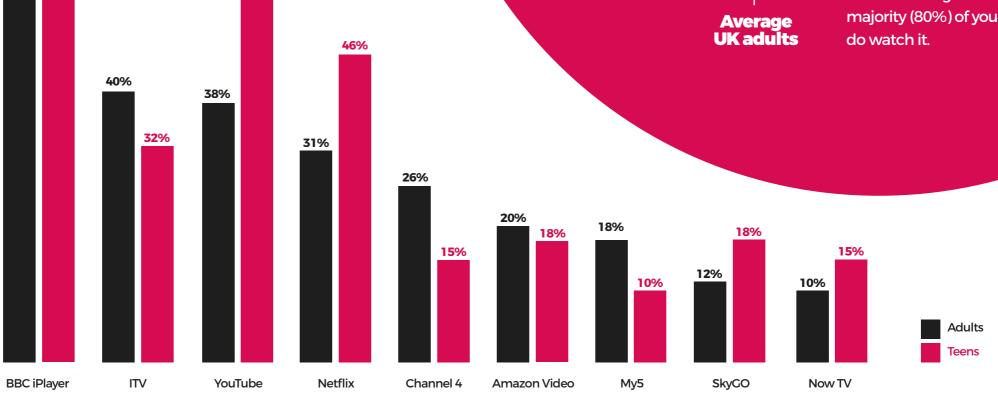
## Teens

## YouTube preferred by younger audiences.

Among 12-15s, YouTube is the most popular service, with 66% saying they use this to watch TV programmes and films compared to 54% using BBC iPlayer. 77% - 84% of students know a TV Licence is needed to watch BBC Programmes on BBC iPlayer, but many may not be aware of the need to be licensed to view some live content on YouTube.

## **More likely to** use Netflix.

46% of teens say they use Netflix compared to 31% of those aged over 16.



65+ YRS

## Later life adults

## watch 344 minutes of TV every day.

(More than any other age group.)



## **Overall decline.**

The period 2010 - 2016 saw a gradual decline in the time spent watching TV across all age groups, with the exception of those aged 65+, their average viewing time has gradually increased from 2013 onwards.

## The older you are, the more you watch.

The average amount of TV viewed per person per day increases with age – in 2016, adults aged 65+ watched more than three times as much TV as those aged 16-24:

Over 65s watch 344 minutes of TV a day 16-24s watch 114 minutes of TV a day.

## Live TV is a big part of the older generation's media consumption.

When it comes to the over 65s, over half of their viewing time is spent watching live or recorded TV.

## References

**ALL ACCESSED AUGUST 2017** 

**Ofcom** Communications Market Report 2016 & 2017

Nielsen 2016

**TV Licensing Research** 2017

**Thinkbox** TV Viewing Report 2016

IPSOS Mori Technology Tracker, Q2 2016 & Q2 2017

**BBC Marketing and Audiences** 

**BBC Annual Report and Accounts 2016/17** 

## Office of National Statistics (ONS)

- Labour Force Survey, 2016
- Population Estimates for UK, England and Wales, Scotland and Northern Ireland: mid-2016
- · National Population Projections: 2014-based Statistical Bulletin
- ONS Digital What are your chances of living to 100, 2016

**Page 10:** YouGov Online Survey, October 2017. Total sample size was 2073 adults. The figures have been weighted and are representative of all GB adults (aged 18+).

## **Press articles:**

http://uk.businessinsider.com/facebook-watch-tab-launch-in-august-premium-tv-shows-2017-8

http://www.bbc.co.uk/news/technology-39979009

https://www.digitaltrends.com/mobile/snapchat-snap-tv/

https://newsroom.fb.com/news/2017/08/introducing-watch-a-new-platform-for-shows-on-facebook/



tvlicensing.co.uk/info



**@tvlicensingnews** 



youtube.com/tvlicensing



flickr.com/photos/ tvlicensing

